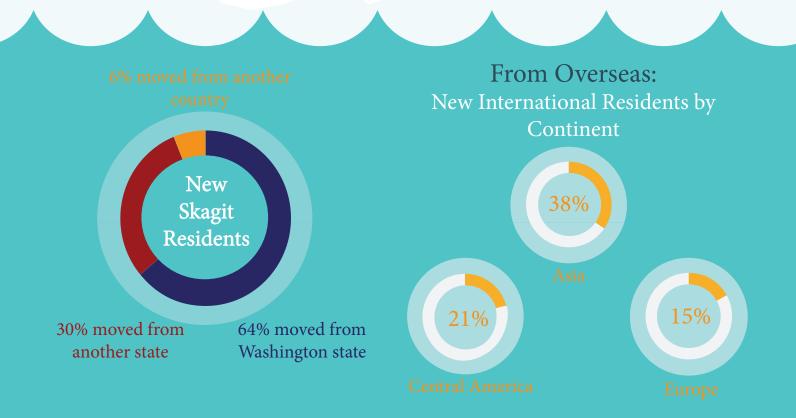
Skagitonians on the Move Insights from the U.S. Census Bureau 2016-2020 American Community Survey Estimates

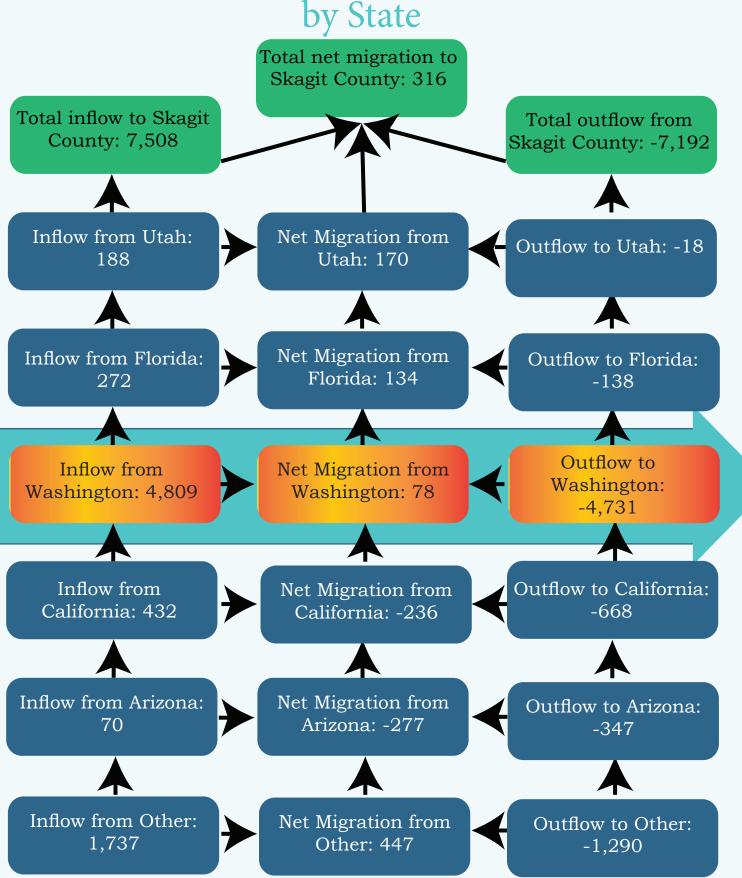
OUR GROWTH: 7,508 NEW PEOPLE moved to Skagit County between 2016-2020 with a

moved to Skagit County between 2016-2020 with a TOTAL NET POPULATION INCREASE OF 316 PEOPLE and an AVERAGE ANNUAL GROWTH RATE OF 1.7%.

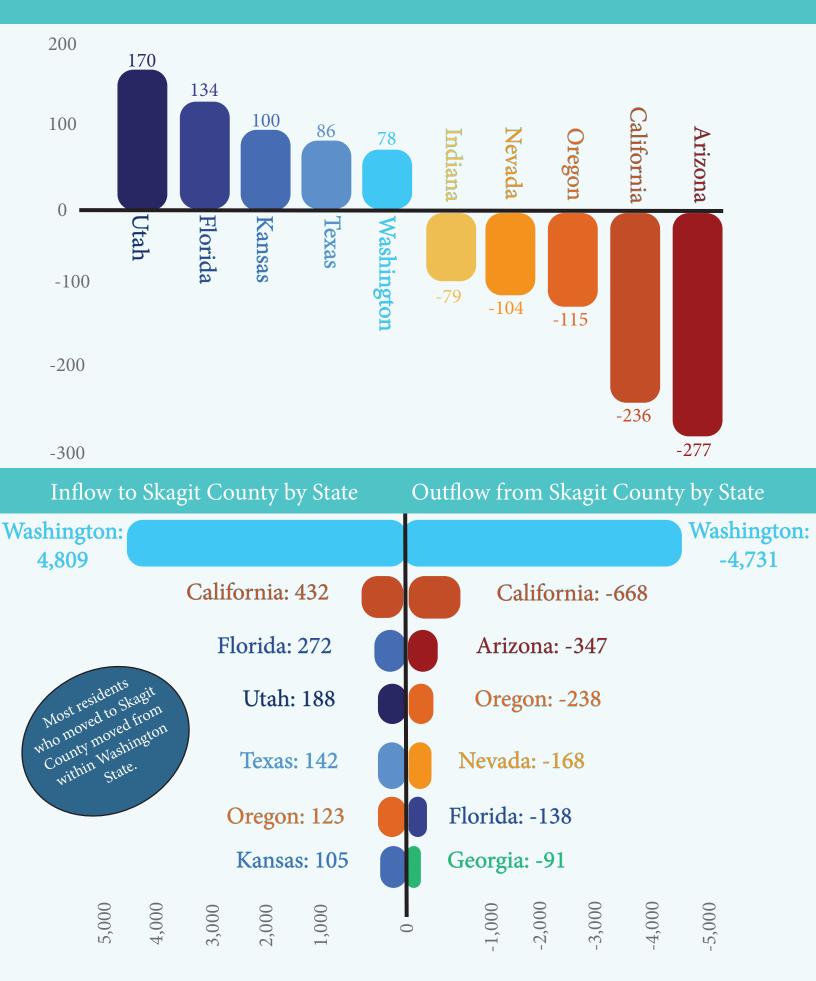
Skagit County has been home to a diverse and dynamic flow of residents for hundreds of years. Migration influences the creation and organization of towns and cities, economic opportunities, and availability of the natural resources which make our county so special. Migration estimates from the American Community Survey can help us to understand the most current trends within our county, and better plan for future generations of growth.



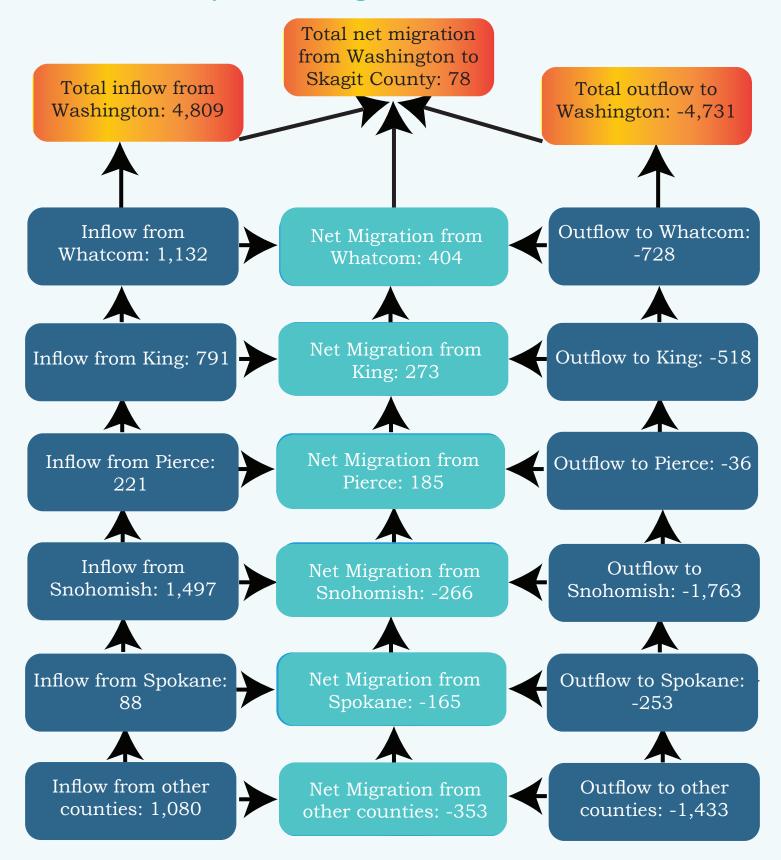
Flow of Residents to and from Skagit County



Strongest Net Migration to Skagit County by State



Flow of Residents to and from Skagit County by Washington Counties



Strongest Net Migration to Skagit County by County



Inflow to Skagit County by county Snohomish County: -1,763 Whatcom County: -728 King County: -518 Island County: -383 Spokane County: -253

Snohomish County: 1,497 Whatcom County: 1,132

King County: 791

Island County: 358 Pierce County: 221 Outflow from Skagit County by county

SCOG Skagit Council of Governments

Source: United States Census Bureau. (2023). County to County Migration Flows: 2016-2020 ACS.Retrieved from https://www.census.gov/data/tables/2020/demo/geographic-mobility/county-to-county-migration-2016-2020. html-migration-flows.html on May 5, 2023.